# **National Potato and Onion Report**



United States
Department of
Agriculture

Agricultural Marketing Service Fruit and Vegetable Programs Market News Branch Federal-State Market News Service 1820 E. 17<sup>th</sup> Street, Suite 100 Idaho Falls, Idaho 83404 Phone: 208-525-0166 FAX: 208-525-5546

Website:

http://www.marketnews.usda.gov/portal/

Volume CI Number 112 Issued Daily Tuesday, June 11, 2019

#### POTATO SHIPPING POINT INFORMATION FOR Tuesday, June 11, 2019

Prices represent open (spot) market sales by first handlers on product of generally good quality and condition unless otherwise stated and may include promotional allowances or other incentives. No consideration is given to after-sale adjustments unless otherwise stated. Brokerage fees paid by the shipper are included in the price reported. Delivered Sales Shipping Point Basis excludes all charges for freight.

The Following Terms when used by Market News will be interpreted as meaning:

Occasional 1 to 5%, Few 6 to 10%, Some 11 to 25%, Many 26 to 50%, Mostly 51 to 90%, Generally 91 to 100%

#### SALES F.O.B. SHIPPING POINT AND DELIVERED SALES SHIPPING POINT BASIS

---UPPER VALLEY, TWIN FALLS-BURLEY DISTRICT, IDAHO (Idaho Falls) DEMAND CARTON 40-50s MODERATE, OTHERS FAIRLY GOOD. MARKET CARTON 40-50s LOWER, OTHERS ABOUT STEADY.

Russet Burbank U.S. One 2" or 4-oz Min

baled 5 10-lb mesh sacks

non sz A 4.50-5.00

baled 5 10-lb film bags

non sz A 4.00-4.50 occas higher

baled 10 5-lb mesh sacks

non sz A 5.50-6.00

baled 10 5-lb film bags

non sz A 5.00-5.50

50 lb cartons

40s 14.00-15.00

50s 14.00-15.00

60s 14.50-15.00

70s 14.50-15.00

80s 12.00-14.00 mostly 12.00

90s 9.00 occas higher & lower

100s 8.00-8.50 mostly 8.00 occas higher

U.S. Two 50 lb sacks

6 oz min 5.00-7.00 mostly 5.00-6.00

10 oz min 8.00

---CENTRAL WISCONSIN (Idaho Falls)

SUPPLY FAIRLY LIGHT. DEMAND FAIRLY

LIGHT. MARKET STEADY.

Russet Norkotah U.S. One

baled 5 10-lb film bags

sz A 8.00-9.50 mostly 9.00

baled 10 5-lb film bags

sz A 9.00-10.50 mostly 10.00

50 lb cartons

40s 14.00-16.00 mostly 14.00-15.00

50s 14.00-16.50 mostly 14.00-15.00

60s 14.00-16.50 mostly 14.00-15.00

70s 14.00-16.50 mostly 14.00-15.00

80s 12.00-15.25 mostly 13.00-15.00

90s 11.00-13.50 mostly 12.00-13.00

100s 10.00-13.00 mostly 11.50-12.50

---COLUMBIA BASIN, WASHINGTON & UMATILLA BASIN, OREGON (Idaho Falls) DEMAND FAIRLY GOOD. MARKET ABOUT STEADY.

Russet Norkotah U.S. One

baled 5 10-lb film bags

non sz A 5.00-6.00 mostly 5.00-5.50

baled 10 5-lb film bags

non sz A 6.00-7.00 mostly 6.00-6.50

50 lb cartons

40s 11.00-13.00

50s 12.00-15.00 mostly 14.00-15.00

60s 14.00-15.00 mostly 15.00

70s 14.00-15.00 mostly 15.00

80s 12.50-15.00 mostly 13.00

90s 10.50-11.00 mostly 11.00 occas lower

100s 9.00-10.50 mostly 10.00

U.S. Two 50 lb sacks

10 oz min 5.00-6.00

#### ---FLORIDA (Idaho Falls)

SUPPLY FAIRLY LIGHT. DEMAND EXCEEDS SUPPLY. MARKET STEADY.

#### Round Red U.S. One

50 lb cartons

sz A 17.50-18.50

sz B 18.00-22.50 mostly 22.50

Creamers 3/4-1 5/8" 25.00-35.75 mostly 30.50-

35.75

50 lb sacks

sz A 16.00-16.75

sz B 16.00-20.75 mostly 20.75

tote bags approx 2000 lbs per cwt

sz A 20.00-30.50 mostly 30.00-30.50 occas lower

sz B 30.00-40.50 mostly 38.50

U.S. Two 50 lb sacks

sz A 8.00-10.75 mostly 10.75

sz B 12.00-14.75 mostly 14.75

# ---SAN LUIS VALLEY, COLORADO (Idaho

Falls)

SUPPLY FAIRLY LIGHT. DEMAND VERY LIGHT. MARKET STEADY.

Russet Norkotah/Other Varieties U.S. One

baled 5 10-lb film bags

sz A 7.00-7.50

baled 10 5-lb film bags

sz A 8.00-8.50 occas higher

50 lb cartons

40s 12.00-13.50 mostly 13.00-13.50

50s 13.00-14.00 mostly 13.50-14.00

60s 13.50-14.00

70s 13.00-14.00 mostly 13.50-14.00

80s 12.50-14.00 mostly 13.00-13.50

90s 12.00-14.00 mostly 13.00-13.50

100s 12.00-14.00 mostly 13.00-13.50

U.S. Two

baled 5 10-lb film bags 6.00-6.50 mostly 6.00

50 lb sacks

10 oz min 7.00-8.00 mostly 8.00

U.S. Coml bulk

per cwt 9.50-10.00 mostly 10.00

# ---KERN DISTRICT, CALIFORNIA Idaho Falls) DEMAND WHITE MODERATE, OTHERS VERY GOOD. MARKET STEADY.

Round Red U.S. One

baled 10 5-lb film bags

sz A 17.00-19.00 mostly 19.00

50 lb cartons

sz A 16.00-18.00 mostly 18.00

sz B 18.00-20.00 mostly 18.00

Creamers 3/4-1 5/8" 38.00-40.00

U.S. Two 50 lb sacks

sz A 9.50-10.00 mostly 10.00

Long White U.S. One

baled 10 5-lb film bags

sz A 21.00

50 lb cartons

sz A 20.00

sz B 12.00-14.00

Creamers 3/4-1 5/8" 35.00-40.00

U.S. Two 50 lb sacks

sz A 8.00

Yellow Type U.S. One

baled 10 5-lb film bags

sz A 19.00

50 lb cartons

sz A 18.00

sz B 12.00-14.00

Creamers 3/4-1 5/8" 35.00-40.00

U.S. Two 50 lb sacks

sz A 8.00-10.00

# ---ELIZABETH CITY DISTRICT NORTH CAROLINA (Raleigh)

DEMAND MODERATE. Report issued on Monday. **Round White Atlantic** 85% or Better U.S. One per cwt contrct

1 5/8" min 10.75-12.50 FIRST REPORT.

|                            | POTA               | TOES - SI    | HIPMI      | ENTS &   | : IMPO  | DRTS - | 1.000          | CWT | 1        |           |           |
|----------------------------|--------------------|--------------|------------|----------|---------|--------|----------------|-----|----------|-----------|-----------|
| Areas currently ship       |                    |              |            |          |         |        |                |     |          | TD        | FINAL     |
|                            |                    | Tues         | Wed        | Thur     | Fri     | Sat    | Sun            | Mon | THIS     | LAST      | LAST      |
| June                       |                    | 4            | 5          | 6        | 7       | 8      | 9              | 10  | SSN      | SSN       | SSN       |
| Idaho-2018                 | TR                 | 107          | 166        | 144      | 125     | 0      | 0              | 156 | 27350    | 26026     | 32197     |
|                            | TR-EXPT            | 8            | 3          | 12       | 10      | 0      | 0              | 10  | 1049     | 179       | 267       |
|                            | RL & PB            | 10           | 12         | 12       | 15      | 0      | 0              | 8   | 3235     | 3191      | 3871      |
| Organ                      | nic TR             | 0            | 0          | 0        | 0       | 0      | 0              | 0   | 44       | 23        | 23        |
| Organ                      | Total              | 125          | 181        | 168      | 150     | 0      | 0              | 174 | 31678    | 29419     | 36358     |
| Animono                    | TR                 | W/E 06/0     |            | 100      | 130     | U      | <u> </u>       | 1/4 |          |           |           |
| Arizona                    |                    |              |            |          |         |        |                |     | 120      | 128       | 365       |
|                            | RL & PB            | 1            | 0          | 0        | 1       | 0      | 0              | 1   | 5        | 5         | 5         |
| California                 |                    |              |            |          |         |        |                |     |          |           |           |
| Northern Califronia        |                    | W/E 06/0     |            |          |         |        |                |     | 213      | 267       | 366       |
|                            | TR-EXPT            | W/E 3/23     |            |          |         |        |                |     | 9        | 12        | 31        |
| _                          | nic TR             | W/E 06/0     |            |          |         |        |                |     | 211      | 229       | 233       |
| Kern                       | TR EXPE            | W/E 06/0     |            |          |         |        |                |     | 1001     | 1039      | 2620      |
|                            | TR-EXPT<br>RL & PB | W/E 06/0     | 18: 6<br>7 | 1        | 9       | 9      | 0              | 2   | 17<br>47 | 18<br>106 | 41<br>282 |
| Owner                      | nic TR             | W/E 06/0     |            | 1        | 9       | 9      | U              |     | 61       | 49        | 282       |
| Colorado                   | TR                 | 45           | 43         | 35       | 47      | 3      | 0              | 56  | 9,549    | 8,692     | 10,376    |
| San Luis Valley            | TR-EXPT            | W/E 06/0     |            | 33       | 4/      | 3      | U              | 50  | 9,349    | 1,000     | 1,191     |
| San Luis vancy             | RL & PB            | 0            | 3          | 0        | 0       | 0      | 0              | 1   | 233      | 553       | 585       |
| Organ                      | nic TR             | 1            | 5          | 1        | 1       | 0      | 0              | 0   | 602      | 569       | 592       |
| Florida                    | TR                 | 25           | 24         | 16       | 28      | 16     | 0              | 20  | 2,492    | 2,224     | 2,436     |
| 110110                     | TR-EXPT            | 0            | 0          | 0        | 0       | 0      | 0              | 0   | 23       | 57        | 57        |
| Michigan                   | TR                 | W/E 06/0     | 08: 27     |          |         |        |                |     | 1,964    | 2,271     | 2,447     |
| Minnesota                  |                    |              |            |          |         |        |                |     | ,        | , .       | , .       |
| Big Lake & Central 20      | )18 TR             | W/E 06/0     | 08: 1      |          |         |        |                |     | 1,642    | 1,765     | 1,775     |
| Red River Valley           | TR                 | W/E 06/0     | 8: 9       |          |         |        |                |     | 473      | 370       | 456       |
| Nebraska                   | TR                 | 4            | 5          | 9        | 5       | 0      | 0              | 11  | 2,213    | 3,105     | 3,333     |
| North Dakota               |                    |              |            |          |         |        |                |     |          |           |           |
| Red River Valley           | TR                 | W/E 06/0     | 8: 19      |          |         |        |                |     | 2,635    | 2,996     | 3,290     |
|                            | RL & PB            | 0            | 0          | 0        | 0       | 0      | 0              | 0   | 364      | 369       | 369       |
| Oregon                     |                    | ****         |            |          |         |        |                |     | 10.5     |           |           |
| Klamath Basin              | TR                 | W/E 06/0     |            |          |         |        |                |     | 482      | 623       | 673       |
|                            | nic TR             | W/E 6/01     |            | 2        |         |        |                |     | 65       | 270       | 270       |
| Umatilla Basin 2018        |                    | 2            | 3          | 3        | 4       | 0      | 0              | 4   | 742      | 987       | 1,131     |
|                            | TR-EXPT            | 1            | 0          | <u>l</u> | 1       | 0      | 0              | 1   | 296      | 315       | 341       |
| Texas                      | RL & PB            | 0            | 0          | 0        | 0       | 0      | 0              | 0   | 24       | 41        | 48        |
| Hereford Hi-Plains         | TR                 | W/E 06/0     | 10. 12     |          |         |        |                |     | 3519     | 2726      | 2740      |
| San Antonio                | TR                 | W/E 06/0     |            |          |         |        |                |     | 73       | 107       | 115       |
| Washington                 | IK                 | VV / L 00/ C | 0. 13      |          |         |        |                |     | 13       | 107       | 113       |
| Columbia Basin 201         | 18 TR              | 10           | 10         | 10       | 13      | 5      | 0              | 11  | 4,297    | 5,267     | 5,711     |
| Columbia Dasiii 201        | TR-EXPT            | 5            | 4          | 8        | 4       | 0      | 0              | 7   | 1,546    | 1,710     | 1,942     |
|                            | RL & PB            | <u>J</u>     | 1          | 0        | 0       | 0      | 0              | 1   | 323      | 269       | 304       |
| Organ                      | nic TR             | 0            | 0          | 0        | 0       | 0      | 0              | 0   | 373      | 494       | 494       |
| Wisconsin 201              |                    | 9            | 12         | 12       | 15      | 0      | 0              | 10  | 4,902    | 6,380     | 6,917     |
|                            | nic TR             | 0            | 0          | 0        | 0       | 0      | 0              | 0   | 30       | 42        | 42        |
| Canada-Commerce            | 2018 Crop .        |              |            |          |         | U      | U              | U   | 2,007    | 2,071     | 6,210     |
|                            | 2010 CIOP .        |              |            |          |         | 22     | Λ              | 200 |          |           |           |
| TOTAL                      |                    | 238          | 298        | 264      | 278     | 33     | 0              |     | 73175    | /44/4     | 88218     |
| <b>NOTE:</b> Total for Sat | urday, June 08     | s including  | current    | week er  | nding n | umbers | ıs <b>432.</b> |     |          |           |           |

#### ONION SHIPPING POINT INFORMATION FOR Tuesday, June 11, 2019

Prices represent open (spot) market sales by first handlers on product of generally good quality and condition unless otherwise stated and may include promotional allowances or other incentives. No consideration is given to after-sale adjustments unless otherwise stated. Brokerage fees paid by the shipper are included in the price reported. Delivered Sales Shipping Point Basis excludes all charges for freight.

The Following Terms when used by Market News will be interpreted as meaning:

Occasional 1 to 5%, Few 6 to 10%, Some 11 to 25%, Many 26 to 50%, Mostly 51 to 90%, Generally 91 to 100%

#### SALES F.O.B. SHIPPING POINT AND DELIVERED SALES SHIPPING POINT BASIS

---IMPERIAL VALLEY, CALIFORNIA (Idaho Falls) DEMAND GOOD. REMAINING SUPPLY IN TOO FEW HANDS TO ESTABLISH A MARKET. LAST REPORT

---SAN JOAQUIN VALLEY, CALIFORNIA (Idaho Falls) SUPPLY FAIRLY LIGHT. DEMAND EXCEEDS SUPPLY. MARKET STEADY.

#### Yellow Hybrid

50 lb sacks
Super col 14.00-15.00
col 12.00-14.00 occas higher
jbo 11.00-13.00 occas higher
med 13.00-16.00 mostly 13.00 occas higher and
lower

#### White

50 lb sacks jbo 15.00-18.00 med 15.00-16.00 **Red Globe Type** 

25 lb sacks

jbo 12.00-14.00 med 12.00-14.00

---SOUTHERN NEW MEXICO (Idaho Falls)
DEMAND GOOD. MARKET YELLOW HIGHER,
RED MEDIUM SLIGHTLY HIGHER, OTHERS

**ABOUT STEADY**. Supplies and harvest curtailed due to wet fields.

#### **Yellow Grano**

50 lb sacks Super col 16.00-17.00 mostly 16.00 col 14.00-16.00 mostly 15.00 jbo 13.00-15.00 mostly 14.00 med 14.00-15.00 mostly 14.00

#### White

50 lb sacks jbo 16.00-18.00 mostly 18.00 med 14.00-16.00

#### **Red Globe Type**

25 lb sacks jbo 14.00 med 12.00-14.00 mostly 13.00

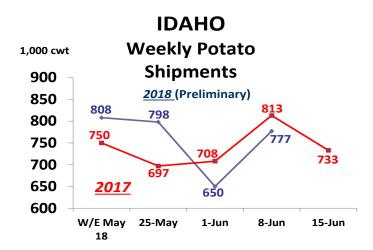
## ---VIDALIA DISTRICT, GEORGIA(Idaho Falls)

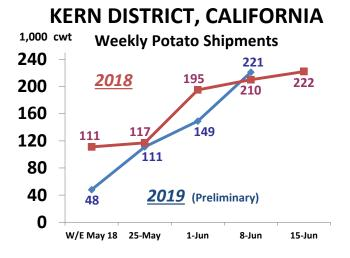
DEMAND GOOD. MARKET STEADY.

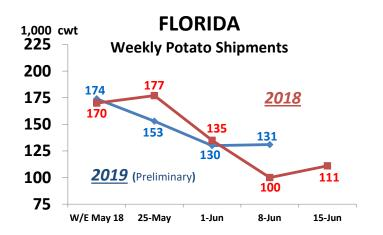
Yellow Granex - Marked Sweet U.S. One

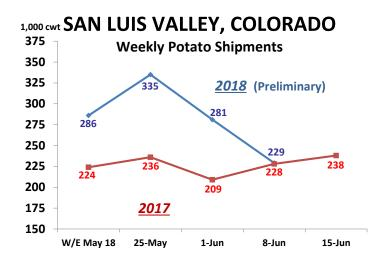
40 lb cartons jbo 19.00-22.00 mostly 20.00-21.00 ORGANIC 40 lb cartons jbo 28.00

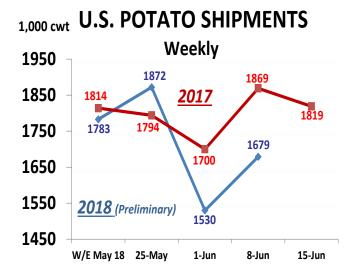
| June   Ref   R   |                               | ONIO                                    | NS - S     | HIPM    | ENTS &   | & IMP   | ORTS      | - 400 C | CWT |          |        |         |
|--|-------------------------------|---|------------|---------|----------|---------|-----------|---------|-----|----------|--------|---------|
| Miles   Malheur   TR   | Area Currently Shipping - P   | reliminary                              |            |         |          |         |           |         |     | 7        | TTD    | FINAL   |
| TR   |                               |   | Tues       | Wed     | Thur     | Fri     | Sat       | Sun     | Mon | THIS     | LAST   | LAST    |
| TREENT   3   2   4   0   0   0   1   941   572   571   | June                          |   | 4          | 5       | 6        | 7       | 8         | 9       | 10  | SSN      | SSN    | SSN     |
| RL & PB  | Idaho & Malheur               | TR                                      | 12         | 12      | 16       | 11      | 0         | 0       | 8   | 27,592   | 19,816 | 19,808  |
| Total ID/OR  |                               | TR-EXPT                                 | 3          | 2       | 4        | 0       | 0         | 0       | 1   | 941      | 572    | 571     |
| California   | County, Oregon                | RL & PB                                 |            |         |          |         |           |         | 0   | 3,062    | 2,697  | 2,697   |
| RL & PB  |                               |   |            |         | 20       | 11      | 0         | 0       | 9   | 31595    |        | 23076   |
| California   Imperial Valley California   RL & PB   80   33   14   20   17   0   6   235   337   3406   560   581   592   592   592   593   592   593   592   593   59 | Arizona                       |   |            |         |          |         |           |         |     |          |        |         |
| Imperial Valley California   R.R.   W/E 6/8: 407   |                               | RL & PB                                 | 2          | 2       | 0        | 0       | 0         | 0       | 2   | 12       | 45     | 48      |
| RL & PB   80   33   14   20   17   0   6   235   391   592   |                               |   |            |         |          |         |           |         |     |          |        |         |
| San Joaquin Valley District   TR   | Imperial Valley California    |   |            |         |          |         |           |         |     |          |        |         |
| TR   |                               |   |            |         |          |         |           |         |     |          |        |         |
| TR-EXPT   0   0   1   0   0   0   1   18   0   1   14   1   1   1   1   3   57   102   146   |                               |   |            |         |          |         |           |         |     |          |        |         |
| New Mexico   TR  | Georgia                       |   |            |         |          |         |           |         | 56  |          |        | 6164    |
| New Mexico   TR  |                               |   | 0          | 0       |          |         |           |         | 1   |          |        | l       |
| TR   |                               |   | 100        | 100     |          |         |           |         |     |          |        |         |
| Umatilla Basin  TR   |                               | 1 K                                     | 109        | 109     | 95       | 11/     | /3        | 0       | 134 | 1,005    | 1,239  | 10,128  |
| TR-EXPT W/E 5/25 34  RL & PB   |                               | TD W/E 5/05, 50                         |            |         |          |         |           |         |     | 6 220    | 6 120  | 6 120   |
| RL & PB  | Onatila Dasin                 |   |            |         |          |         |           |         |     |          |        |         |
| Texas Lower Rio Grande Valley Organic San Antonio-Winter Garden   TR   |                               |   |            |         | 0        | 0       | 0         | 0       | 0   |          |        |         |
| San Antonio-Winter Garden   TR   | Texas Lower Rio Grande Valley |   |            |         |          |         |           |         | Ů   |          |        |         |
| San Antonio-Winter Garden   TR   | - 1                           |   |            |         |          |         |           |         |     | -        |        |         |
| TR   | _                             |   |            |         |          |         |           |         | -   |          |        |         |
| Columbia Basin  Organic  TR-EXPT 11 9 8 14 1 0 0 7,348 5,608 5,690 RL & PB 0 4 0 0 17 0 0 4,744 4,220 4,293 TR 0 0 0 0 0 0 0 0 28 13 13 13 Total Columbia Basin  Total Columbia Basin  Total Columbia Basin  TR 2018 Crop July-June (as of Nov 2018)  Crossings thru Calexico, CA TR 2018 Crop July-June (as of Nov 2018)  TR 0 0 0 0 0 0 0 0 0 235 353 362 Crossings thru Del Rio, TX TR 0 0 0 0 0 0 0 0 0 0 5 0 0 0 0 0 0 0 0  |                               |   |            |         |          |         |           |         |     |          |        |         |
| RL & PB  | <u> </u>                      |   |            |         |          |         |           |         | -   |          |        |         |
| TR   0   0   0   0   0   0   0   0   0   | Coldinold Bushi               |   |            |         |          |         |           |         |     | -        |        |         |
| Total Columbia Basin   45   34   37   44   19   0   0   36334   31723   32164  | Organic                       |   |            |         |          |         |           |         | -   | -        |        | 13      |
| TR   |                               | ,                                       |            |         |          |         |           |         | 0   |          |        |         |
| Canada-Commerce         TR         2018 Crop July-June (as of Nov 2018)         1,792         1,900         3,404           Mexico         Crossings thru Calexico, CA         TR         12         0         0         0         0         235         353         362           Crossings thru Del Rio, TX         TR         0         0         0         0         0         0         5         0         0           Crossings thru Del Rio, TX         TR         0         0         0         0         0         0         0         5         0         0           Crossings thru Del Rio, TX         TR         0         0         0         0         0         0         0         5         0         0           Crossings thru Bel Paso, TX         TR         0         0         0         0         0         0         43         63         68           Crossings thru Quay Mesa, TX         TR         0         0         0         0         0         0         66         130         203           Crossings thru Pharr, TX         TR         0         1         1         1         1         1         1         1         1         <  | IMPORTS-ALL PORTS             |   |            |         |          |         |           |         |     |          |        |         |
| Mexico           Crossings thru Calexico, CA         TR         12         0         0         0         0         0         235         353         362           Crossings thru Del Rio, TX         TR         0         0         0         0         0         0         5         0         0           Crossings thru El Paso, TX         TR         0         0         0         0         0         0         43         63         68           Crossings thru Otay Mesa, TX         TR         0         0         2         0         0         0         66         130         203           Crossings thru Pharr, TX         TR         0         1         1         1         1         2         0         776         1,536         1,801           Crossings thru Progresso, TX         TR         0         1         1         1         1         2         0         776         1,536         1,801           Crossing thru Progresso, TX         TR         0         4         0         0         0         0         2,803         5,705         5,797           Crossing thru Roic Grande City, TX         TR         1         1  |                               | TR 2018 Crop July-June (as of Nov 2018) |            |         |          | 1,792   | 1,900     | 3,404   |     |          |        |         |
| Crossings thru Del Rio, TX         TR         0         0         0         0         0         5         0         0           Crossings thru El Paso, TX         TR         0         0         0         0         0         0         43         63         68           Crossings thru Otay Mesa, TX         TR         0         0         2         0         0         0         66         130         203           Crossings thru Pharr, TX         TR         0         1         1         1         1         2         0         776         1,536         1,801           Crossings thru Pharr, TX         TR         0         1         1         1         1         2         0         776         1,536         1,801           Crossings thru Pharr, TX         TR         0         4         0         0         0         0         2,803         5,705         5,797           Crossings thru Pharr, TX         TR         1         1         0         0         0         0         201         673         738           Crossing thru Road City, TX         TR         1         1         0         0         0         0         0   |                               |   |            | •       |          |         | -         |         |     |          |        |         |
| Crossings thru El Paso, TX         TR         0         0         0         0         0         43         63         68           Crossings thru Otay Mesa, TX         TR         0         0         2         0         0         0         66         130         203           Crossings thru Pharr, TX         TR         0         1         1         1         1         2         0         776         1,536         1,801           Crossings thru Pharr, TX         TR         0         4         0         0         0         0         2,803         5,705         5,797           Crossings thru Progresso, TX         TR         1         1         0         0         0         0         2,803         5,705         5,797           Crossing thru Road Grande City, TX         TR         1         1         0         0         0         0         0         201         673         738           Crossing thru Roma, TX         TR         0         0         0         0         0         0         33         0         0           Crossing thru San Luis         TR         45         41         12         28         0         0   | Crossings thru Calexico, CA   |   | 12         | 0       | 0        | 0       | 0         | 0       | 0   | 235      | 353    | 362     |
| Crossings thru Otay Mesa, TX         TR         0         0         2         0         0         0         66         130         203           Crossings thru Pharr, TX         TR         0         1         1         1         1         2         0         776         1,536         1,801           Crossings thru Progresso, TX         TR         0         4         0         0         0         0         2,803         5,705         5,797           Crossing thru Rio Grande City, TX         TR         1         1         0         0         0         0         201         673         738           Crossing thru Rio Grande City, TX         TR         1         1         0         0         0         0         201         673         738           Crossing thru Roma, TX         TR         0         0         0         0         0         0         33         0         0           Crossing thru San Luis         TR         0         0         0         0         0         0         204         112         136           Crossing thru New Mexico         TR         45         41         12         28         0         0  | Crossings thru Del Rio, TX    | TR                                      | 0          | 0       | 0        | 0       | 0         | 0       | 0   | 5        | 0      | 0       |
| Crossings thru Pharr, TX         TR         0         1         1         1         1         2         0         776         1,536         1,801           Crossings thru Progresso, TX         TR         0         4         0         0         0         0         2,803         5,705         5,797           Crossing thru Rio Grande City, TX         TR         1         1         0         0         0         0         201         673         738           Crossing thru Roma, TX         TR         0         0         0         0         0         0         33         0         0           Crossing thru San Luis         TR         0         0         0         0         0         0         204         112         136           Crossing thru New Mexico         TR         45         41         12         28         0         0         8         743         850         1,784           Crossing thru Nogales         TR         0         0         0         0         0         0         264         207         207           Total Mexico Crossings         58         47         15         29         1         2  | Crossings thru El Paso, TX    | TR                                      | 0          | 0       | 0        | 0       | 0         | 0       | 0   | 43       | 63     | 68      |
| Crossings thru Progresso, TX         TR         0         4         0         0         0         0         2,803         5,705         5,797           Crossing thru Rio Grande City, TX         TR         1         1         0         0         0         0         0         201         673         738           Crossing thru Roma, TX         TR         0         0         0         0         0         0         33         0         0           Crossing thru San Luis         TR         0         0         0         0         0         0         0         204         112         136           Crossing thru New Mexico         TR         45         41         12         28         0         0         8         743         850         1,784           Crossing thru Nogales         TR         0         0         0         0         0         0         264         207         207           Total Mexico Crossings         58         47         15         29         1         2         8         4,129         8,460         8,969           US - EAST         TR         W/E 06/08: 16         313         443   | Crossings thru Otay Mesa, TX  |   | 0          | 0       | 2        | 0       | 0         |         | 0   |          |        | 203     |
| Crossing thru Rio Grande City, TX         TR         1         1         0         0         0         0         201         673         738           Crossing thru Roma, TX         TR         0         0         0         0         0         0         0         33         0         0           Crossing thru San Luis         TR         0         0         0         0         0         0         204         112         136           Crossing thru New Mexico         TR         45         41         12         28         0         0         8         743         850         1,784           Crossing thru Nogales         TR         0         0         0         0         0         0         264         207         207           Total Mexico Crossings         58         47         15         29         1         2         8         4,129         8,460         8,969           US. TOTAL         429         379         291         360         427         20         345         94,191         86,649         106,669           US - EAST         TR         W/E 06/08: 16         313         443         962           US   | Crossings thru Pharr, TX      |   |            | 1       |          |         | 1         |         |     |          |        | 1,801   |
| Crossing thru Roma, TX         TR         0         0         0         0         0         0         33         0         0           Crossing thru San Luis         TR         0         0         0         0         0         0         0         204         112         136           Crossing thru New Mexico         TR         45         41         12         28         0         0         8         743         850         1,784           Crossing thru Nogales         TR         0         0         0         0         0         0         264         207         207           Total Mexico Crossings         58         47         15         29         1         2         8         4,129         8,460         8,969           U.S. TOTAL         429         379         291         360         427         20         345         94,191         86,649         106,669           ONIONS PROCESSED           US - EAST         TR         W/E 06/08: 16         313         443         962           US - WEST         TR         W/E 06/08: 100         6,242         6,954         15,953  | Crossings thru Progresso, TX  |   |            |         |          |         |           |         |     |          |        |         |
| Crossing thru San Luis         TR         0         0         0         0         0         0         204         112         136           Crossing thru New Mexico         TR         45         41         12         28         0         0         8         743         850         1,784           Crossing thru Nogales         TR         0         0         0         0         0         0         264         207         207           Total Mexico Crossings         58         47         15         29         1         2         8         4,129         8,460         8,969           U.S. TOTAL         429         379         291         360         427         20         345         94,191         86,649         106,669           ONIONS PROCESSED           US - EAST         TR         W/E 06/08: 16         313         443         962           US - WEST         TR         W/E 06/08: 100         6,242         6,954         15,953   | 3,                            |   |            |         |          |         |           |         |     |          |        | 738     |
| Crossing thru New Mexico         TR         45         41         12         28         0         0         8         743         850         1,784           Crossing thru Nogales         TR         0         0         0         0         0         0         264         207         207           Total Mexico Crossings         58         47         15         29         1         2         8         4,129         8,460         8,969           U.S. TOTAL         429         379         291         360         427         20         345         94,191         86,649         106,669           ONIONS PROCESSED           US - EAST         TR         W/E 06/08: 16         313         443         962           US - WEST         TR         W/E 06/08: 100         6,242         6,954         15,953   |                               |   |            |         |          |         |           |         |     |          |        | 0       |
| Crossing thru Nogales         TR         0         0         0         0         0         0         264         207         207           Total Mexico Crossings         58         47         15         29         1         2         8         4,129         8,460         8,969           U.S. TOTAL         429         379         291         360         427         20         345         94,191         86,649         106,669           ONIONS PROCESSED         US - EAST         TR         W/E 06/08: 16         313         443         962           US - WEST         TR         W/E 06/08: 100         6,242         6,954         15,953   |                               |   |            |         |          |         |           |         | -   |          |        |         |
| Total Mexico Crossings         58         47         15         29         1         2         8         4,129         8,460         8,969           U.S. TOTAL         429         379         291         360         427         20         345         94,191         86,649         106,669           ONIONS PROCESSED         US - EAST         TR         W/E 06/08: 16         313         443         962           US - WEST         TR         W/E 06/08: 100         6,242         6,954         15,953  | _                             |   |            |         |          |         |           |         |     |          |        |         |
| U.S. TOTAL         429         379         291         360         427         20         345         94,191         86,649         106,669           ONIONS PROCESSED         US - EAST         TR         W/E 06/08: 16         313         443         962           US - WEST         TR         W/E 06/08: 100         6,242         6,954         15,953   |                               | ΊK                                      |            |         |          |         |           |         |     |          |        | •       |
| ONIONS PROCESSED         US - EAST         TR         W/E 06/08: 16         313         443         962           US - WEST         TR         W/E 06/08: 100         6,242         6,954         15,953   |                               |   |            |         |          |         |           |         |     | ŕ        | •      |         |
| US - EAST       TR       W/E 06/08: 16       313       443       962         US - WEST       TR       W/E 06/08: 100       6,242       6,954       15,953  |                               |   | 429        | 379     | 291      | 360     | 427       | 20      | 345 | 94,191   | 86,649 | 106,669 |
| US - WEST TR W/E 06/08: 100 6,242 6,954 15,953   |                               |   | XI/E 0 1/2 | 0.15    |          |         |           |         |     | <b>.</b> |        |         |
|  |                               |   |            |         |          |         |           |         |     |          |        |         |
| NOTE: Total for Saturday, June 08 including current week ending numbers is 637.  |                               |   |            |         |          |         |           |         |     | 6,242    | 6,954  | 15,953  |
|  | NOTE: Total for Saturday, Ju  | une 08 inclu                            | ding curr  | ent wee | k ending | g numbe | rs is 63' | 7.      |     |          |        |         |

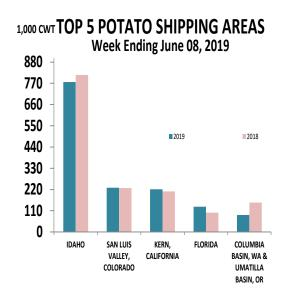


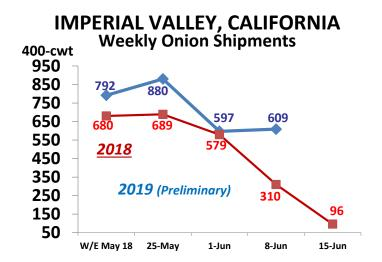




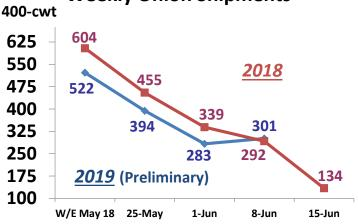


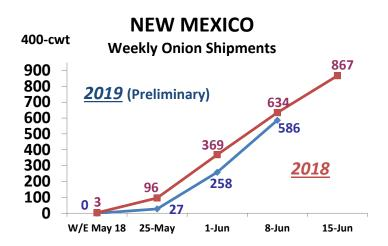




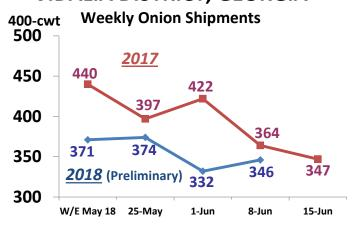


# LOWER RIO GRANDE VALLEY, TEXAS Weekly Onion Shipments

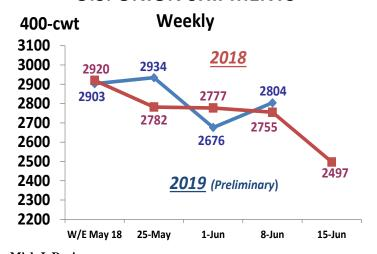




# **VIDALIA DISTRICT, GEORGIA**



### **U.S. ONION SHIPMENTS**



Mick J. Davie, Local Representative

### TOP 5 ONION SHIPPING AREAS Week Ending June 08, 2019

